




on your safe way to quality shopping - where safety meets innovation!

XGate-TS



Best gate for retailer

XGate-TS

Installation of gates at the entrance to the supermarket is not only a mandatory stage of security, but also an important link in the optimization and improvement of the efficiency of the shopping establishment. These diverse devices solve several key tasks, making them indispensable for today's retailers.

Gates in a supermarket are intelligent management and optimization tool that raises the level of safety and convenience for all participants in the trading process.







Key features

Best gate for retailer



Bright top LED indication.

Prograssive LED lighting clearly indicates the status of the gate and invites customers to enter the store (blue - standby mode; red - passage is prohibited; green - passage is allowed).



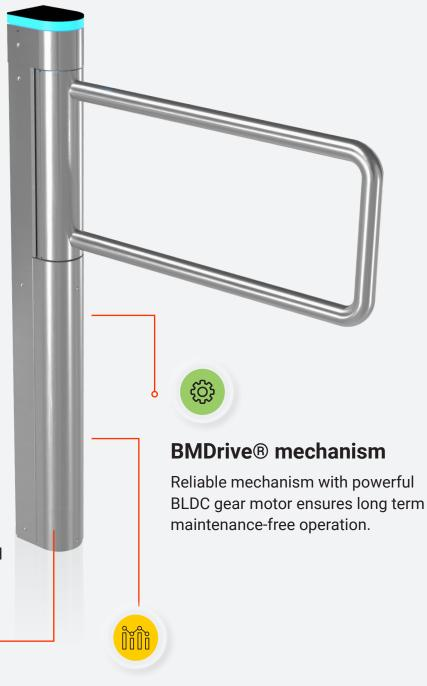
Bidirection Microwave Motion Radar /Safety Detector.

This sensor allows you to detect movement not only in one direction, but also in another. This allows effective control of two-way paths. This sensor has high sensitivity and accuracy, which allows for reliable detection of motion and minimization of false positives.



ToothLock® locking system

Fast and durable leaf locking system ToothLock® works in two modes HiSecurity and LowNoise.



The smart self-diagnosing system

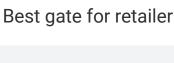
Automatically analyzes the system, detects critical malfunctions, and records error log and warnings.







Key features





- Reliable BMDrive® mechanism with powerful BLDC gear motor ensures long term maintenance-free operation.
- User-friendly interface designed.
- The control panel goes in standard set and has full gate control functionality. Among the functions are single passage, access blocking, free access.
- **Directional radar** smartly placed at the top of the gate.
- Customizable breakout force settings (for anti-panic forced).
- Option to switch alarm on/off.
- The gate opening speed is adjustable.
- Standalone installation capability.
- Adjustable parameters: gate opening delay, close delay, timeout delay, secure delay.
- Compatible with both 230 and 115 Volt AC power supply.
- Solution for disabled and trolley access.
- Appropriative addition to other TiSO turnstiles.
- Steadfast housing suitable for high traffic areas.
- Can be integrated with any type of access control systems.
- The gate opening speed is adjustable, left hand and right hand and double-sided opening are available.





Best gate for retailer

FIRE ALLARM

In the case of a fire alarm, the gate automatically opens to the exit.

ANTI-PANIC FORCED

In an emergency, the gate can be opened in exit direction by turning the gate manually (adjastable panic force) in the direction of the exit (sound alarm will be activated).

ANTI-THEAF PROTECTION

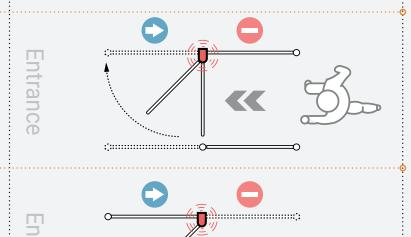
When the gate is forcibly opened in the direction to the exit from the sales area, a sound alarm will be activated.

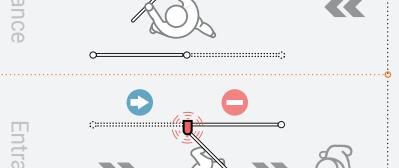
MANIPULATION ALARM

If you prevent the gate from closing, the alarm sound will be activated.

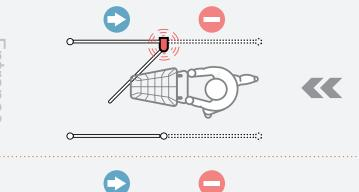
SAFETY OPENING

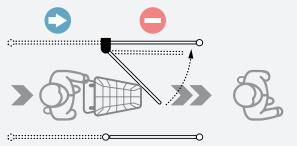
If the gate is closing and there is an obstacle in its path, the gate will automatically open without completing the turn.





::::::O





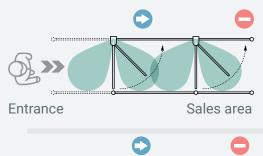


Best gate for retailer

Bidirection Microwave **Motion Radar**

Flexible adaptation of the radar beam for optimal customer registration and compliance with the available space from 0.5 to a maximum of 3.0 m

A highly sensitive and accurate sensor allows detecting movement in two directions



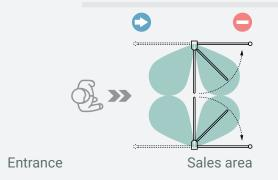
Double-gate systems Radar control of the first

upright and control of the second upright by means of a light barrier in the first upright.



Single systems

Radar control



Double systems

Radar control of both uprights

Blue

standby mode

Green


- slowly flashing opening
- flashing (strobe) panic mode (emergency exit)

Red


- slowly flashing blocking
- strobe alarm

Yellow

- flashing closing Yellow/Red
- flashing error















Simple entry

Left-hand single system



Right-hand single system



• Left- and right-hand single system (with central divider)



Double-side system (with side enclosure)



Entry with a gateway

Left-hand single system with a gateway



Right-hand single system with a gateway



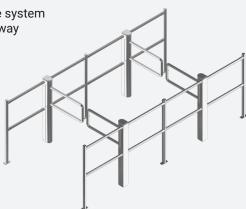
• Left- and right-hand with a gateway

(with central divider)



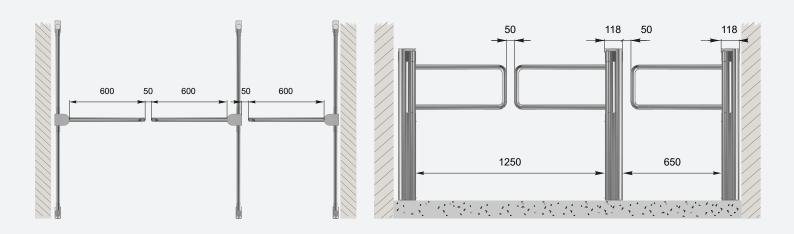
Double-side system with a gateway

(with side enclosure)





Technical Specifications



Technical Specifications:

Model	XGate-TS 650	XGate-TS 900
Passage width, mm	650	900
Opening/closing	2,5	3,5
Mechanism	BMDrive® servodrive (BLDC)	
Blocking system	ToothLock®	
Opera	CW (90°) and CCW (90°)	
Emergency mode	Free exit/entry (gate is opening automa	
Power fail	Fail safe (gate could be opened manually — standard)	

Emergency mode	Free exit/entry (gate is opening automa	
Power fail	Fail safe (gate could be opened manually — standard)	
	Electrical Specifications:	
Maximum power consumption, W	60	
Voltage	From the AC (100-240)V, 50/60Hz; from a DC source 12V	
	Finishing	
Standard housing	Brushed SS AISI 304M	
Available housing	Brushed SS AISI 316; Polished SS AISI 304; Polished SS	



Available housing



AISI 316; Powder coated RAL



When choosing a gate for a supermarket, it is important to consider several key aspects to ensure the effectiveness and reliability of the security system. Here are some tips:

How to choose the best gate for your supermarket



Compatibility with the needs of the store

Make sure that the selected gate meets the specific needs of your supermarket. It should easily integrate with existing security systems and match the size and configuration of the store entrance.

Reliability and security

Choose a gate from a manufacturer that is known for its reliability and high level of security. This guarantees effective protection against theft and ensures stable operation of the system.

Modularity and expandability

It is important to be able to expand the system if the needs of the store change or grow. Choose a wicket that can be easily modified or updated.

Ease of use

Choose a wicket with an intuitive and easy-to-use interface. This will make it easier for store staff to set up and use the system.

Additional features

Consider gateways that may provide additional features such as attendance analytics, social distancing support, or other innovative features that will increase the overall efficiency of the system.

Technical support

It is important to choose a manufacturer or supplier that provides quality technical support and guarantees a quick response to possible problems.

Paying attention to these factors, you will be able to choose the optimal gate for your supermarket, which meets specific requirements and will provide reliable access control in your retail establishment.

TISO Global

Kyiv, Ukraine

tel.: +380 (44) 291-21-11 e-mail: sales@tiso.global

www.tiso.global

TISO ME

Dubai, UAE Dubai South,B4 Building, Office 231, P.O. Box 712990,

tel.: +971 4 548 67 77 tel.: +971 56 799 68 08 e-mail: sales.me@tiso.global

www.tiso.global

TISO UK

4, BYWORTH CLOSE Bexhill-on Sea East Sussex TN39 4NX tel.: +44 7800777636 e-mail: sales@tisouk.com www.tisouk.com

TISO APAC

Singapore 78 Bedok North Road, Unit 14-232, 460078

tel.: +65 62506 0515

e-mail: sales.apac@tiso.global

www.tisoapac.com

